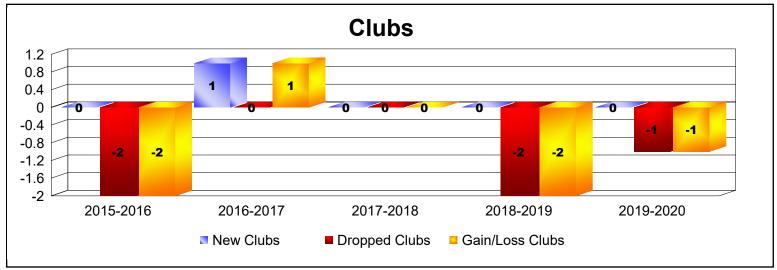
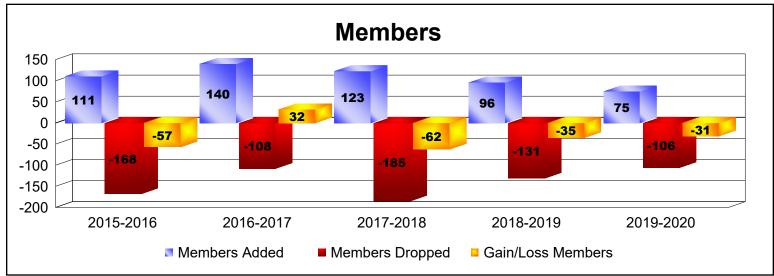
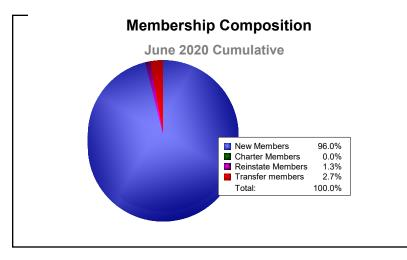
District 33 A

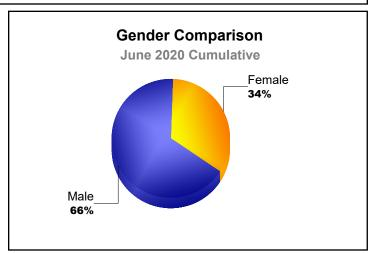
As of June 2020 Cumulative

Year	New Clubs	Dropped Clubs	Gain/ Loss Clubs	New Members	Charter Members	Reinstate Members	Transfer Members	Total Member Added	Total Members Dropped	Gain/ Loss Members
2015-2016	0	-2	-2	101	2	2	6	111	-168	-57
2016-2017	1	0	1	113	24	1	2	140	-108	32
2017-2018	0	0	0	113	0	6	4	123	-185	-62
2018-2019	0	-2	-2	87	1	5	3	96	-131	-35
2019-2020	0	-1	-1	72	0	1	2	75	-106	-31
Average	0	-1	-1	97	5	3	3	109	-140	-31









MBR0065 Page 1 of 1 7/7/2020 3:39:35AM